SUBMITTAL DATA SHEET

DHX24NWB21S

24,000 BTU/H Wall Mounted Heat Pump System

Job Name: Location:

Purchaser: Order No.:

Engineer:

Submitted To: For: Ref: Approval: Construction:

Submitted By: Date:

Unit Designation: Schedule No.: Model No.:

FEATURES

- Compact and Quiet Design
- 4 Indoor Fan Speeds
- Vertical Swing Louver
- Wireless Remote with LCD Display

ACCESSORIES

- Wired Controller DWUNI
- Wired Controller DWCPX2
- Wi-Fi Module CS532AH



DHX24NWB21S







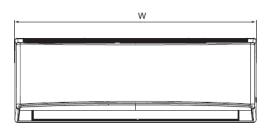


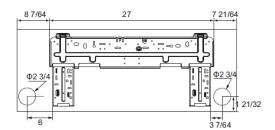
CS532AH (Standard) (Optional) (Optional)

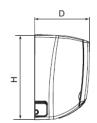
DWCPX2 (Optional)

Indoor Model number		DHX24NWB21S
System Type		Heat Pump
Nominal Capacity - Cooling	Btu/h	22,000
Nominal Capacity - Heating	Btu/h	23,000
Rated Voltage	V-Ph-Hz	208/230-1-60
Airflow High to Low	CFM	706/647/588/530
Sound Pressure Level High to Low	dB(A)	48/44/40/36
Piping Connection - Liquid (O.D.)	in.	1/4
Piping Connection - Gas (O.D.)	in.	5/8

Indoor Unit Dimensions







Dimensions		
W	42 7/16	
Н	12 51/64	
D	9 11/16	

Units: inch

Drain Connector	5/8-in OD
-----------------	-----------