BRSAN

BROAN HRV120 Part no. HRV120T (TOP PORTS) Part no. HRV120S (SIDE PORTS) 64 to 115 CFM (0.4 in. w.g.)



AN INGENIOUS AIR EXCHANGE SOLUTION THAT'S AS VERSATILE AS IT IS COMPACT!

Configured with factory built vertical or horizontal ports, the HRV120 is the most versatile 115-cfm unit available on the market today. Among its exclusive features, this unit is equipped with integrated balancing and backdraft dampers in its exhaust to outdoor and fresh air supply ports.

Its operation can be interlocked with an existing furnace without adding an extra relay. Also, for more convenience, its latches can be relocated from sides to front (as shown on unit picture). This compact, lightweight, and powerful unit is the ideal choice for small single-family homes, high rise residential buildings and other limited space applications.

- Versatile horizontal or vertical port configuration
- Removable terminal block to ease auxiliary wall control connections
- Integrated pressure taps, if balancing required by building code
- ENERGY STAR[®] qualified

REPAIRS AND MAINTENANCE

All parts of the Broan HRV120 that could need maintenance can be removed in less than 5 minutes, allowing direct access for easy repairs. The PSC motors are permanently lubricated. Finally, the removable electrical drawer with pull-out PCB assembly allows easy access for maintenance of major sub-components.

WARRANTY

The Broan HRV120 is protected by a 5-year warranty on parts only. The heat recovery core is covered by a limited lifetime warranty, with the original proof of purchase.

Available at:

HEAT RECOVERY VENTILATOR

Controls

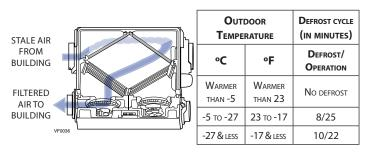
- This unit is very simple to operate. Once it is installed, press on its push button, located on on the bottom of the unit, to activate it. Press once for low speed, once again for high speed, and once more to stop it.
- For more convenience, this unit can also be controlled by an optional main control. For a complete list of optional main and auxiliary controls available, refer to the *Wall Control Compatibility Chart* on last pages of wall controls specification sheet, available at www.broan.com.
- For more details about controls, refer to the *Main and auxiliary wall* controls user guide, also available at www.broan.com.

Options

- Complete line of registers and diffusers
- Metal tandem hood (part no. V14695)

Homeshield™ Defrosting System

The HRV120 uses a unique defrosting method. No negative pressure is created by air exhausted to the outdoors, as the air is recirculated into the house, helping to prevent any backdraft.



Heat Recovery Core

Dimensions: 13" x 19" x 6 ⁷/₈" (33 cm x 48.3 cm x 17.3 cm) Exchange surface: 55 ft.² (5.1 m²) Weight: 3.75 lb. (1.7 kg)

Material: Polypropylene

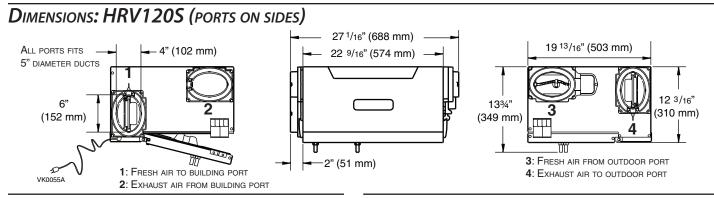
Type: Cross flow

Warranty: Limited lifetime

Requirements and standards

- Complies with the UL 1812 requirements regulating the installation of Heat Recovery Ventilators
- Complies with the CSA C22.2 no. 113 Standard applicable to ventilators
- Complies with CSA F326 requirements regulating the installation of Heat Recovery Ventilators
- Technical data was obtained from published results of tests relating to CSA C439 Standards
- HVI certified and ENERGY STAR[®] qualified

This product earned the ENERGY STAR[®] by meeting strict energy efficiency guidelines set by Natural Resources Canada and the US EPA. It meets ENERGY STAR requirements only when used in Canada.



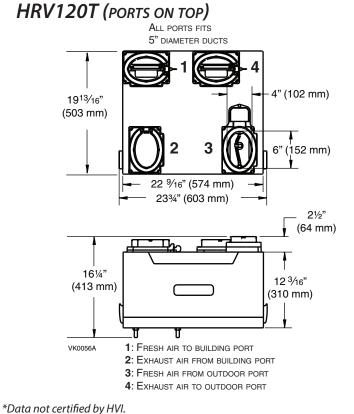
VENTILATION PERFORMANCE

External		NET SUPPLY			GROSS AIR FLOW						
STATIC PRESSURE		AIR FLOW			SUPPLY			Exhaust			
Pa	IN. W.G.	L/S	CFM	м ³ /н	L/S	CFM	м ³ /н	L/S	CFM	м ³ /н	
25	0.1	62	131	223	62	131	224	63	133	228	
50	0.2	59	125	214	60	127	216	60	127	216	
75	0.3	56	119	202	56	119	204	58	123	209	
100	0.4	54	114	195	54	114	197	55	117	199	
125	0.5	50	106	182	51	108	183	53	112	190	
150	0.6	49	104	175	49	104	177	51	108	182	
175	0.7	46	97	165	46	97	167	48	102	173	
200	0.8	44	93	158	44	93	160	45	95	161	
225	0.9	41	87	146	41	87	148	42	89	150	
250	1.0	40	85	143	40	85	144	40	85	144	
275	1.1	36	76	130	36	76	130	38	81	137	
300	1.2	34	72	122	34	72	122	36	76	130	

ENERGY PERFORMANCE

SUPPLY TEMPERATURE		NET AIR FLOW			Power Consumed	SENSIBLE	Adjusted Sensible	Apparent Sensible	Latent Recovery/	
°C	°F	L/S	CFM	M³/H	WATTS	EFFICIENCY	Recovery Efficiency	EFFECTIVENESS*	Moisture Transfer	
HEATING										
0	32	23	49	85	43	65	70	74	0.01	
0	32	30	64	109	58	62	67	70	0.01	
0	32	39	83	141	70	59	64	66	0.01	
-25	-13	23	49	82	56	60	63	78	0.01	
-25	-13	30	64	119	64	55	58	72	0.00	

US



NOTE: All specifications are subject to change without notice.

SPECIFICATIONS

• Model: HRV120	Core filters: 30 ppi wa	Speed control on unit: Low & high speeds.						
 Part number top ports: HRV120T 	10.5" x 6.75" x 0.5" (26.	Other modes available with main and						
 Part number side ports: HRV120S 	Housing: Pre-painted steel		optional wall controls					
 Total assembled weight (including 	Insulation: Expanded polystyrene		Heat recovery core:					
polypropylene core): 42 lb. (19 kg)	Mounting: Suspension by chains and springs		- Heat exchange surface area: 55 ft. ² (5.1 m ²)					
				- Type/Material: Crossflow/Polypropylene				
 Oval shaped ports; fit 5" diameter ducts 	plower motor: 2 motors	Unit electrical characteristics:						
• Drain: 1/2" (1.2 cm) fittings with	- Protection type: Thermally protected		Volts	Frequency	Ampere	Watts		
10 ft. (3 m) PVC drain hose	- Insulation class: B		120	60 Hz	1.00	120		
Project:	REMARKS							
Location:								
Part Number:								
Qty.:								
Submitted by:								

